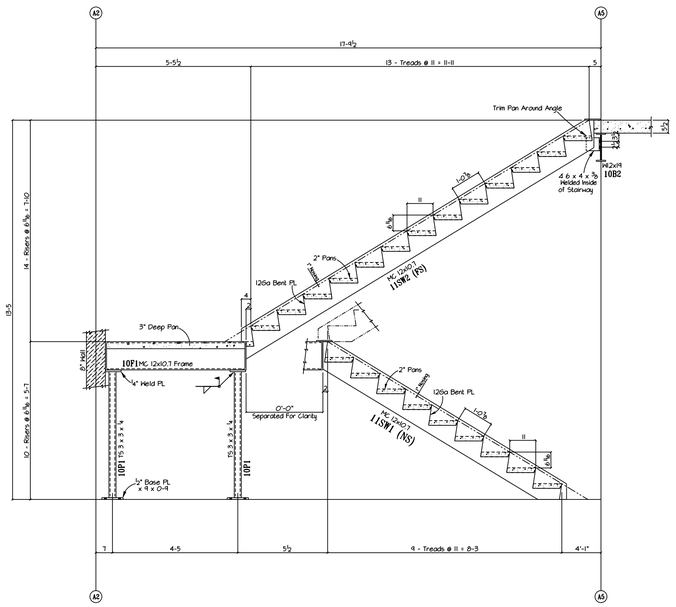

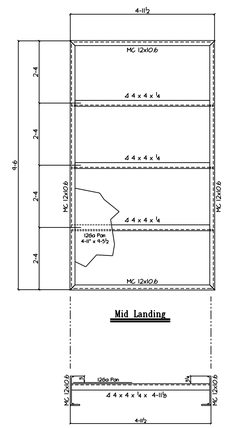

Mid Landing

- DESCRIPTION OF REVISIONS MADE TO DRAWING -	- UNLESS NOTED OTHERWISE -	AWF
1 . . .	1/4" FILLETS	MATERIAL GRADE SHEET BE A36 U.N.O.	DETAILS OF Columns & Beams At Inside Stairs
2 . . .		WF SHAPES A992 TUBES A500	PROJECT St Francis
3 . . .		CHANNELS A572 PIPES A501 or A53	LOCATION
4 . . .	13/16" OPEN HOLE	REF SCHEDULE Item # SF-1 S41	CUSTOMER
5 . . .		COATING One S/G Red Oxide Primer	ARCHITECT
REF DWG			ENGINEER
			DETAIL BY 3-12-08 / SHOP CODE Francis / SHEET # E 8 / REV # .
			CHK'D / File Francis_Stair.dwg

E 8

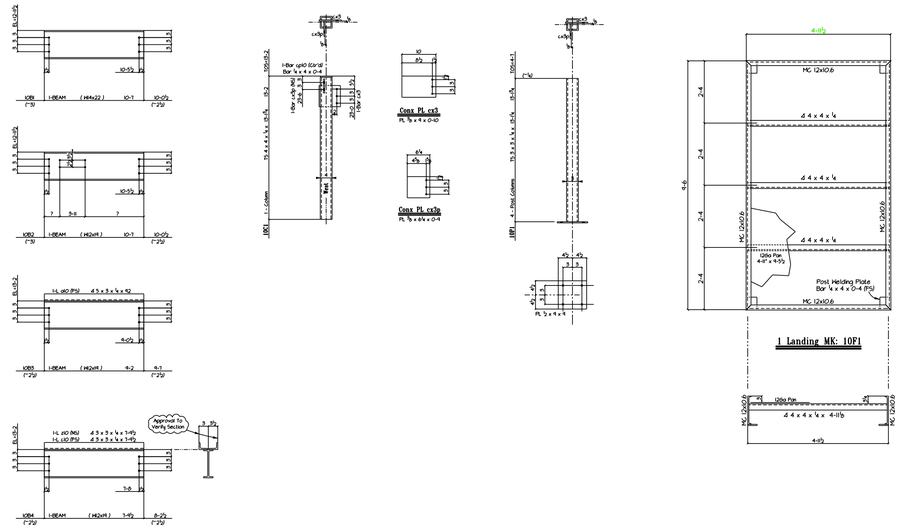

- DESCRIPTION OF REVISIONS MADE TO DRAWING -	- UNLESS NOTED OTHERWISE -	AWF
1 . . .	1/4" FILLETS	MATERIAL GRADE SHEET BE A36 U.N.O.	DETAILS OF Columns & Beams At Inside Stairs
2 . . .		WF SHAPES A992 TUBES A500	PROJECT St Francis
3 . . .		CHANNELS A572 PIPES A501 or A53	LOCATION
4 . . .	13/16" OPEN HOLE	REF SCHEDULE Item # SF-1 S41	CUSTOMER
5 . . .		COATING One S/G Red Oxide Primer	ARCHITECT
REF DWG			ENGINEER
			DETAIL BY 3-12-08 / SHOP CODE Francis / SHEET # D 10 / REV # .
			CHK'D / File Francis_Stair.dwg

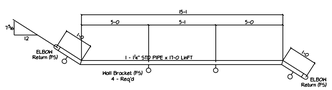

1 Handrail MK: 12HR1
1st Landing To 2nd Floor

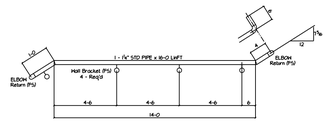

1 Handrail MK: 12HR2
1st Landing To 2nd Floor

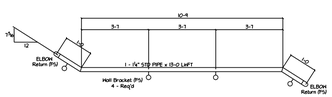

1 Handrail MK: 12HR3
1st Landing To 1st Floor

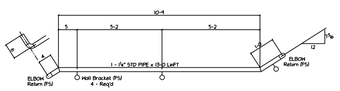

1 Handrail MK: 12HR4
1st Landing To 1st Floor

- DESCRIPTION OF REVISIONS MADE TO DRAWING -	- UNLESS NOTED OTHERWISE -	AWF
1 . . .	1/4" FILLETS	MATERIAL GRADE SHEET BE A36 U.N.O.	DETAILS OF Stairways At Inside Stairs
2 . . .		WF SHAPES A992 TUBES A500	PROJECT St Francis
3 . . .		CHANNELS A572 PIPES A501 or A53	LOCATION
4 . . .	13/16" OPEN HOLE	REF SCHEDULE Item # SF-1 S41	CUSTOMER
5 . . .		COATING One S/G Red Oxide Primer	ARCHITECT
REF DWG			ENGINEER
			DETAIL BY 3-12-08 / SHOP CODE Francis / SHEET # D 12 / REV # .
			CHK'D / File Francis_Stair.dwg

D 12

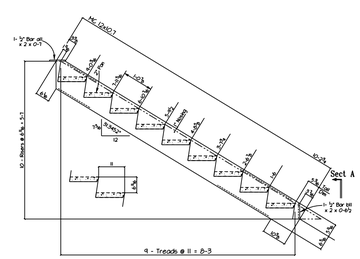

1 Stairway MK: 11SW1

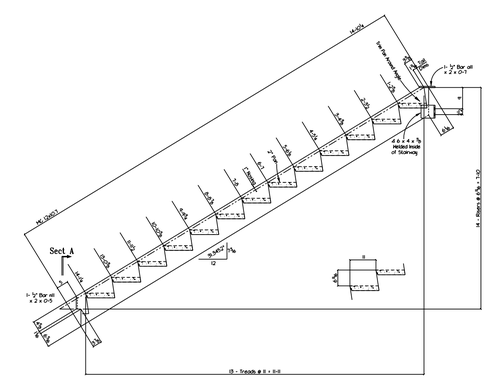

1 Stairway MK: 11SW2

1-PL Q6a x 22⅞a x 4-3
Detail of Bent PL
(4 - Req'd / Per Each 11SW)
(5 - Req'd / Per Each 11SW2)

1-PL Q6a x 4⅞a x 4-3
Detail of Bent PL
(1 - Req'd / Per Each 11SW At Ball)

1-PL Q6a x 12⅞a x 4-3
Detail of Bent PL k11
(1 - Req'd / Per Each 11SW2 At Ball)

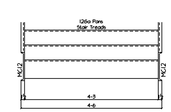

SECTION A

Angle Type Rail Letters

- DESCRIPTION OF REVISIONS MADE TO DRAWING -	- UNLESS NOTED OTHERWISE -	AWF
1 . . .	1/4" FILLETS	MATERIAL GRADE SHEET BE A36 U.N.O.	DETAILS OF Stairways At Inside Stairs
2 . . .		WF SHAPES A992 TUBES A500	PROJECT St Francis
3 . . .		CHANNELS A572 PIPES A501 or A53	LOCATION
4 . . .	13/16" OPEN HOLE	REF SCHEDULE Item # SF-1 S41	CUSTOMER
5 . . .		COATING One S/G Red Oxide Primer	ARCHITECT
REF DWG			ENGINEER
			DETAIL BY 3-12-08 / SHOP CODE Francis / SHEET # D 11 / REV # .
			CHK'D / File Francis_Stair.dwg